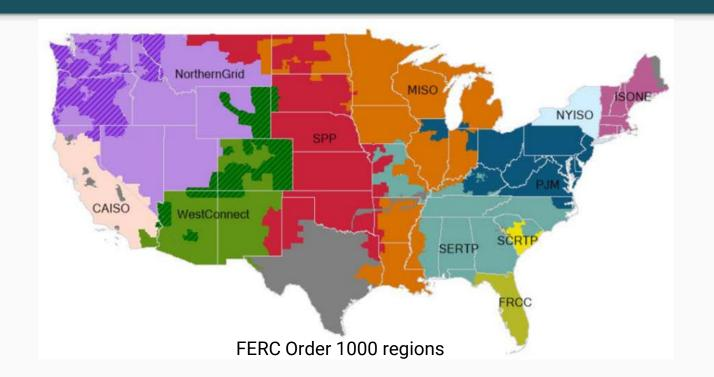


The Policy and Physical Landscape of Interregional Transmission

Midwestern Governors Association Reed, PhD November 2, 2022 Research Manager Liza



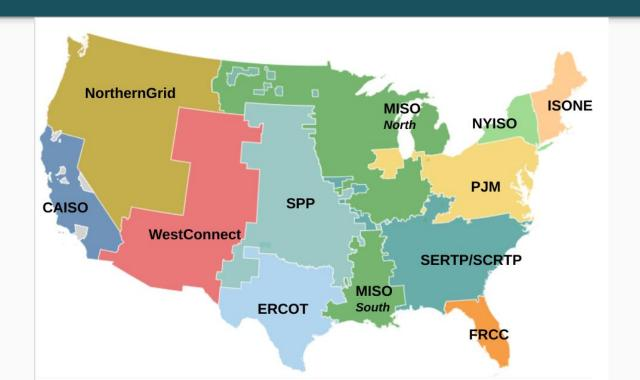
Defining regions is a challenge

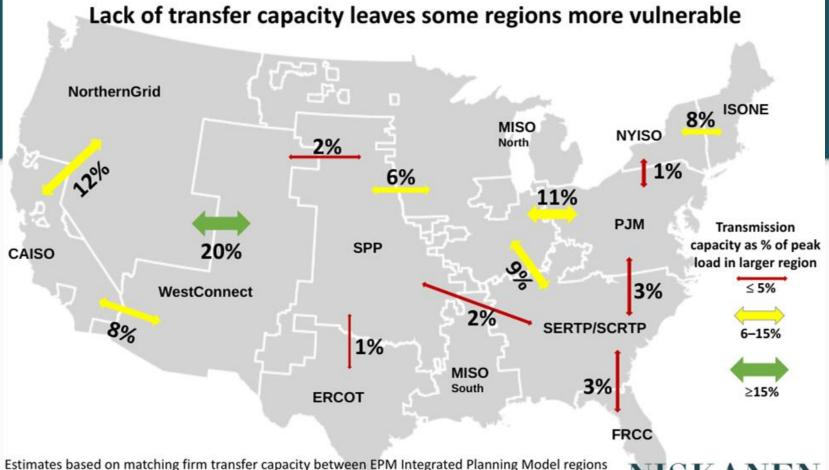


Mapping regions is a challenge



Mapping regions is a challenge

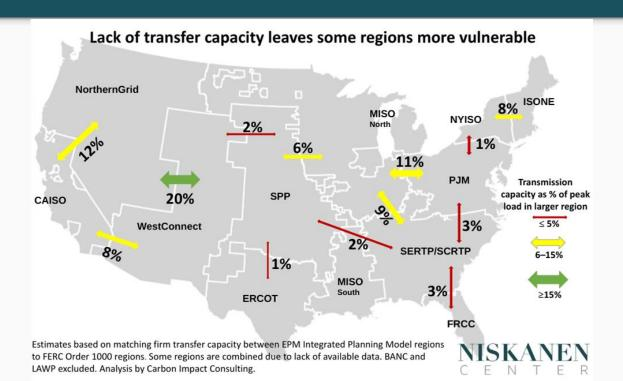




Estimates based on matching firm transfer capacity between EPM Integrated Planning Model regions to FERC Order 1000 regions. Some regions are combined due to lack of available data. BANC and LAWP excluded. Analysis by Carbon Impact Consulting.



Setting policy is a challenge




Setting policy is a challenge

European standard

Resource adequacy standards

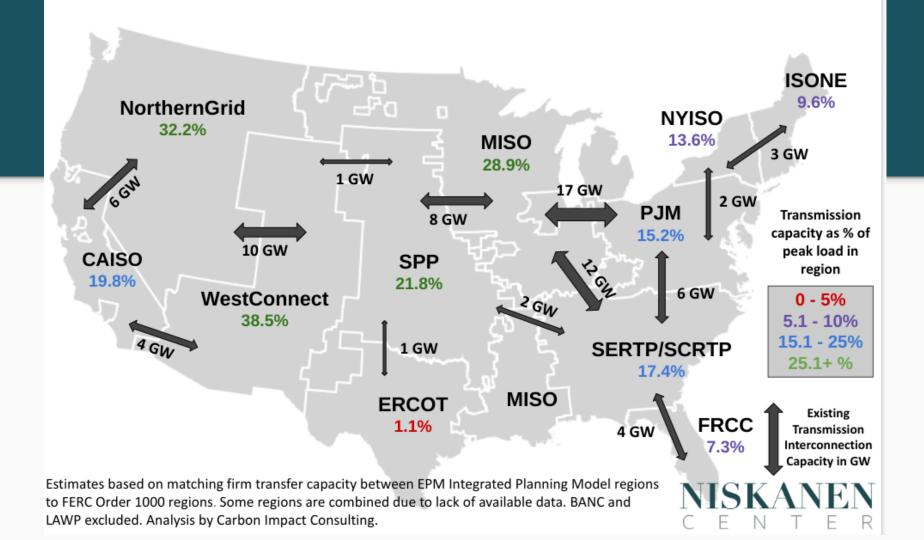
Timelines for updating

Cost allocation



Estimates based on matching firm transfer capacity between EPM Integrated Planning Model regions to FERC Order 1000 regions. Some regions are combined due to lack of available data. BANC and LAWP excluded. Analysis by Carbon Impact Consulting.





Thank you!

Liza Reed

Ireed@niskanencenter.org

@LizaBReed